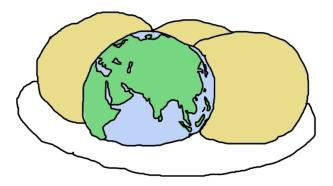
Global Cuisine

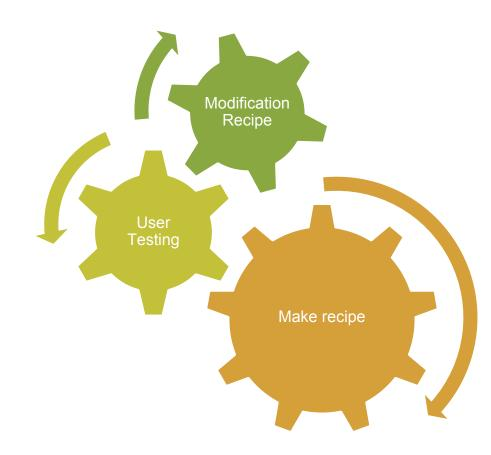
how to cook Knödel without words




16. JAN. 2015

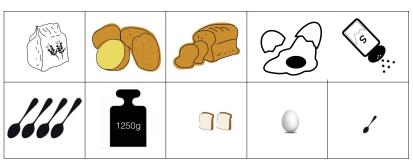
Seunghee Eileen Sohn Lisa Viertel Marcel Giehler


Our research process



A pictogram recipe













The questionare.

Ingredients

- 1. Here you can see the ingredients of the recipe called "Knödel". Please write down the name of the ingredients and the amount of the ingredients you need to cook this recipe.
- 2. Which ingredients you didn't recognize? / Why?
- 3. Which amounts you didn't recognize? / Why?

Cooking recipe

- 1. In the following steps you can see how to cook "Knödel". Please write down what you think you should do at each step.
- 2. Which steps weren't clear? / Why?
- 3. Any suggestions for improvement? / Why?



Results : ingredients

	correct	incorrect	total	awareness (%)
flour	10	0	10	100%
potatoes	9	1 (bread)	10	90%
bread	10	0	10	100%
egg	8	2 (fried egg)	10	80%
salt	10	0	10	100%



Results : amount of ingredients

	correct	incorrect	total	awareness (%)
flour	10	0	10	100%
potatoes	10	0	10	100%
bread	10	0	10	100%
egg	9	1 (1.5)	10	90%
salt	10	0	10	100%



Results


: etc.

which flour? Eggs, why 1 Egg closed, 1 broken? Bread, Toast or normal? Potatoes looks like Bread don't know what kind of receip (you normally don't mix flour and potatoes together) minutes in clock are too small to read reduce steps



Results : recipie awareness

	correct	incorrect	total	awareness (%)
step1	10	0	10	100%
step2	9	1 (write without cooking time)	10	90%
step3	9	1 (no answer)	10	90%
step4	9	1 (just writing "prepare the bread)	10	90%
step5	10	0	10	100%
step6	10	0	10	100%
step7	10	0	10	100%



1. In the market



- Bring brochure
- Potato package
- Behind of the bill if he/she bought potatoes

1. In the market



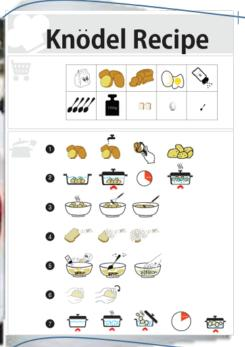
2. Tourist information center



- Brochure
- Behind of Sightseeing book

2. Tourist information center





Thank You